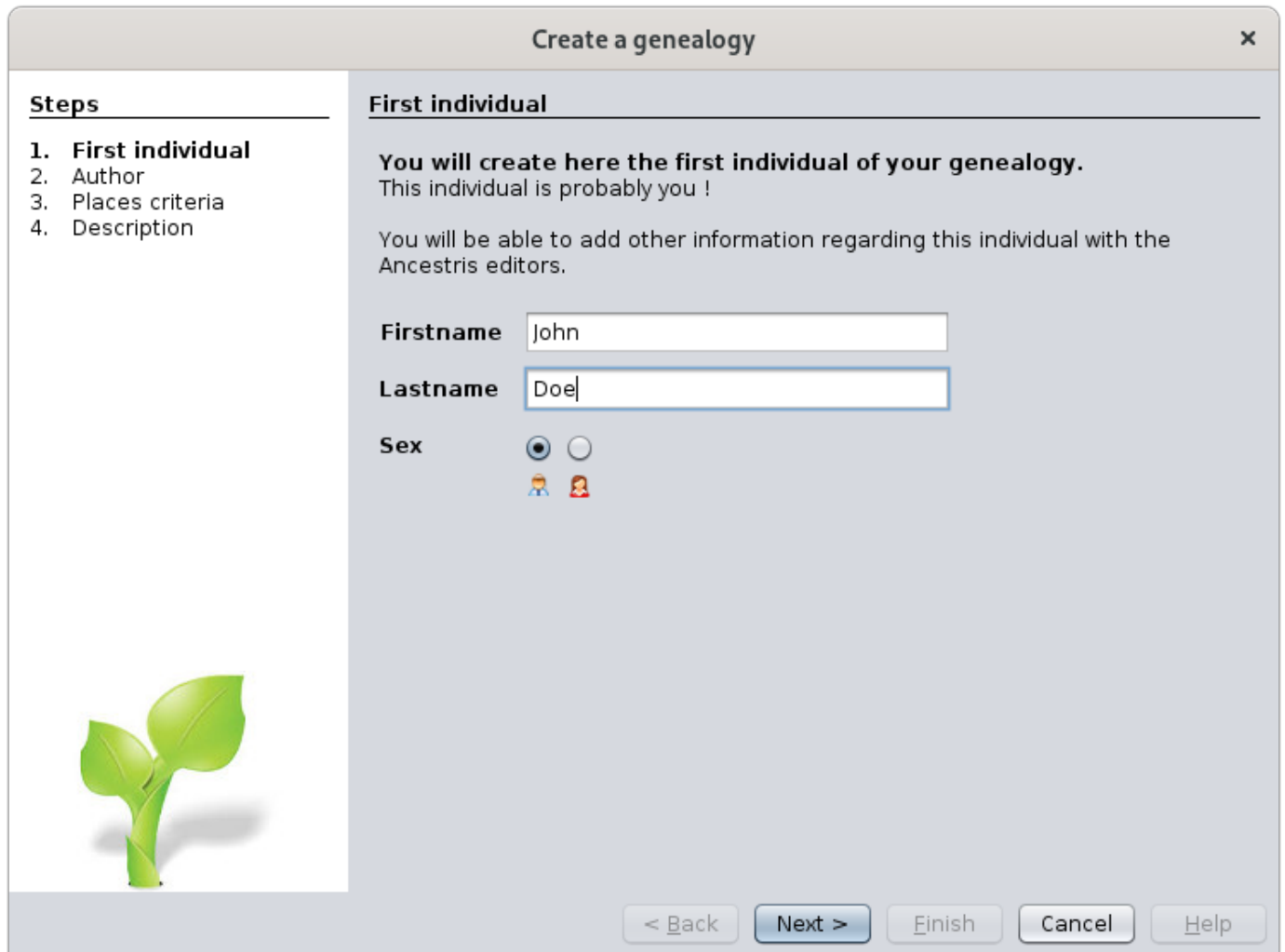


Create a new genealogy

This action helps you create a new genealogy.

Below is the image of the first page of the wizard that will guide you.



Create a genealogy

Steps

1. **First individual**
2. Author
3. Places criteria
4. Description

First individual



You will create here the first individual of your genealogy.
This individual is probably you !

You will be able to add other information regarding this individual with the Ancestris editors.

Firstname

Lastname

Sex ☒ ☐

This wizard has already been described in this documentation. Please refer to the full description at the page [Discover Ancestris > Create your genealogy](#).

Revision #9

Created 24 May 2020 17:48:06 by frederic

Updated 23 March 2021 14:17:04 by frederic